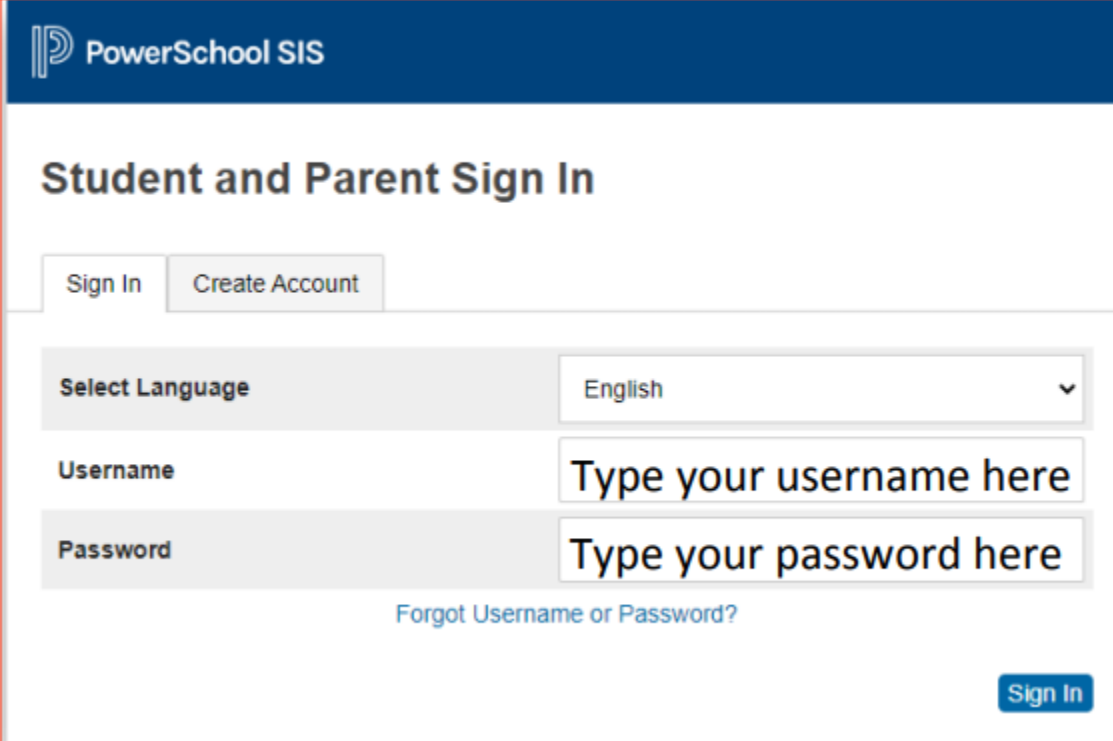


Ki jan yo konplete
Tit ou 1
Fòm kontra enfòmèl ant
sou PowerSchool



1) Aksede w PowerSchool Parent Portal



The image shows the PowerSchool SIS login interface. At the top is a dark blue header with the PowerSchool SIS logo. Below this is a white section titled "Student and Parent Sign In". There are two tabs: "Sign In" (active) and "Create Account". The "Sign In" tab contains a "Select Language" dropdown menu set to "English". Below this are two input fields: "Username" with the placeholder text "Type your username here" and "Password" with the placeholder text "Type your password here". A link "Forgot Username or Password?" is located below the password field. A blue "Sign In" button is positioned at the bottom right of the form.

PowerSchool SIS

Student and Parent Sign In

Sign In Create Account

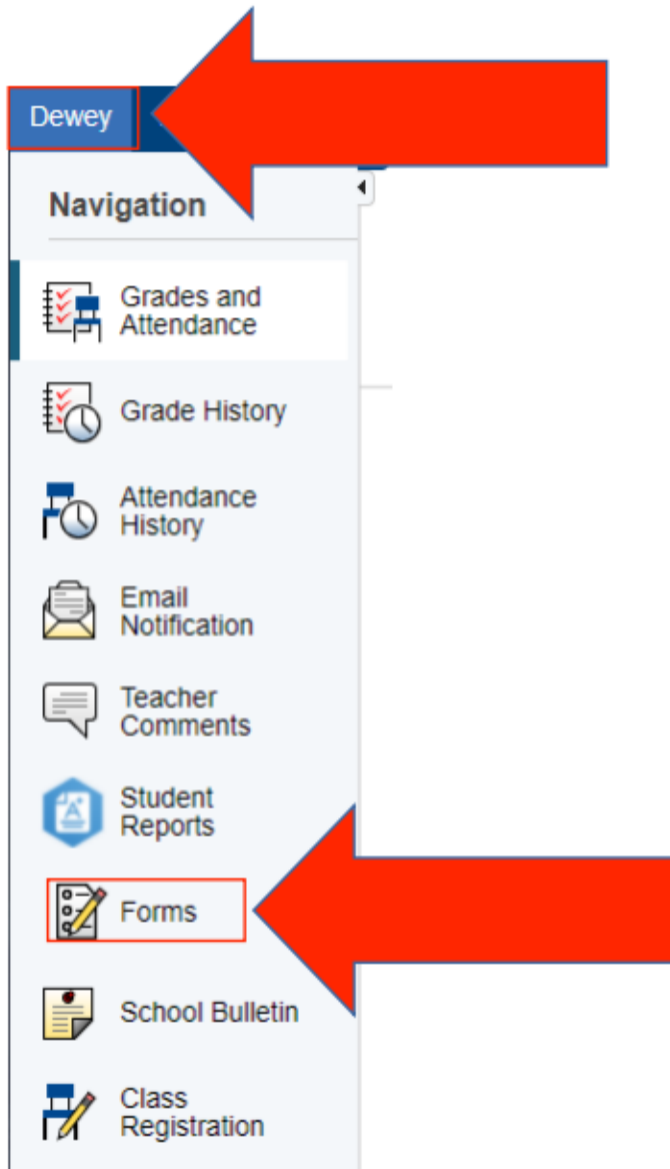
Select Language English

Username Type your username here

Password Type your password here


[Forgot Username or Password?](#)

Sign In



2) Chwazi pitit ou a ak
klike sou "Fòm"

3) Klike sou fòm nan epi swiv enstriksyon yo

Title 	Description	Category
Title I Parent Compact 2023-2024		Survey

Konekte nan PowerSchool Pou Kòmanse

